

Adjusting the Table


This guide will go over how to adjust the table.

Written By: Brian Shen




This document was generated on 2022-11-02 08:42:19 PM (MST).

Step 1 — Loosen the Table



- Using the hand crank on the left bolt, rotate CCW to allow for adjustment
- The table should be able to pivot freely


Step 2 — Adjusting the height



- Move the hand crank to the right bolt
- Rotate CW to raise the table and CCW to lower it

This document was generated on 2022-11-02 08:42:19 PM (MST).

Step 3 — Tighten the table



 Once desired height is reached, tighten the left bolt to lock the table height in place.

This document was generated on 2022-11-02 08:42:19 PM (MST).